FROGAE-P



230V SWING GATE KIT FOR A PAIR OF GATES

Up to 400kg @ 3.5m or up to 800kg @ 2m per leaf





Code	Description	Quantity
001 FROG-AE	Irreversible gearmotor for swing gates of up to 3.5 m per leaf, with built in adjustable opening and closing stops.	2
001 FROG-CFN	Foundation box in steel with cataphoresis treatment, complete with unlocking lever, fixing bracket to the gate and screw for adjusting the limit switch point in opening	2
002 ZM3EZ	Multifunction control panel for swing gates with two leaves, graphic alerts display, testing of safety circuits for CAT 2 safety products and on-board radio programming.	1
001 A4364	Release device with lever key.	2
001 AF43S	Plug-in radio-frequency control card	1
806TS-0122	TOPD4RKS - Double frequency 4-button rolling code transmitter, black colour. 4,294,967,896 combinations.	2
001 T0P-A433N	Tuned Antenna.	1
001 DIR10	Pair of 12 - 24 V AC - DC outdoor photocells - range 10 m.	1

















FROG-AE

Gate leaves of up to 1.8 m





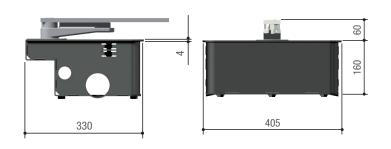




Below-ground solution suitable for fitting to gates in single homes and apartment buildings.

- The invisible solution to power your gate.
- High degree of protection against weathering (IP67).
- System automatically resets after the gate is manually released.
- Can open up to 180° (with the FL-180 accessory).
 FROG-AE and FROG-A24E with encoder technology, tested in compliance with current regulatory standards.
- Special steel foundation box with rustproof coating. Adjustable built-in leaf stops.

Dimensions (mm)





Operational limits

MODEL	FROG-AE			
Max. width of leaf (m)	*3,5	*2,5	2	-
Max. weight of leaf (kg)	400	600	800	-
NOTES: * We suggest fitting an electric loc	k onto the gate leaf.			

Technical characteristics

i Guilliudi Gildi dutul i Stius		
MODELS	FROG-AE	
Protection rating (IP)	67	
Power supply (V - 50/60 Hz)	230 AC	
Power supply to motor (V)	230 AC 50/60 Hz	
Absorption (A)	1,9	
Power (W)	200	
Maneuvering time at 90° (s)	18	
Duty/cycle (%)	30	
Torque (Nm)	320	
Operating temperature (°C)	-20 ÷ +55	
Motor's heat protection (°C)	150	

FROG-CFN

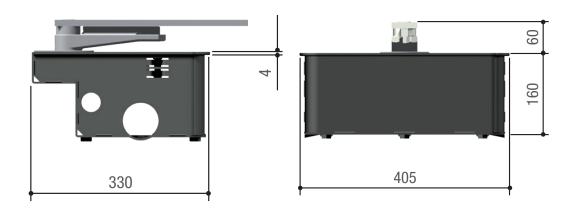
Foundation box



Foundation box in steel with cataphoresis treatment

 Complete with unlocking lever, fixing bracket to the gate and screw for adjusting the limit switch point in opening

Dimensions (mm)



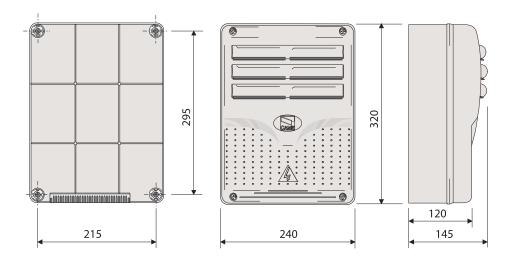




Control panel for 230V gearmotors

 Multi-feature control panel for swing gates, with manageable limit-switches and slow-down speed adjusting.

Dimensions (mm)



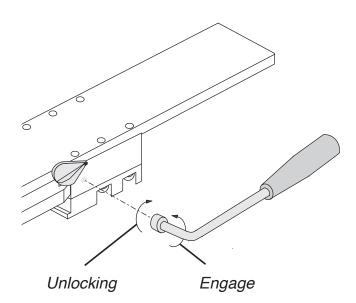
Technical characteristics

MODEL	ZM3EZ
Power supply (V - 50/60 Hz)	230 AC
Motor power supply (V)	230 AC
Standby consumption (W)	4,7
Standby consumption with the RGP1 (W) module	0,75
Power (W)	750
Colour	RAL 7040
Operating temperature (°C)	-20 ÷ +55
Protection rating (IP)	54
Insulation class	



Mechanical release device with lever key for Frog motor.

- Unlocking mechanism Release device lever key
- 4 M8 x 35 cheese headed hexagonal socket screws
- 4 safety lock washer



ACCESSORIES

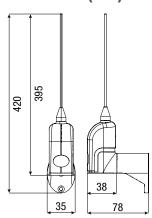
TOPA433N



Tuned Antenna for 433.92Mhz



Dimensions (mm)



Operational limits

MODELS	TA433N	
Max. range of radio (m)	50 ÷ 150	
Technical characteristics		
recillical characteristics		
MODELS	TA433N	

AF43S













Radio frequency control card 433.92MHz

- Dip-switches for code and function selection
- Function enabling button
- Red signalling LED
- Green signalling LED
- Backup board
- Plug-in connector on receivers

Technical characteristics

MODELS	AF43S
Power supply (V±10%)	5
Current draw (mA)	5.5
Encoding type	ASK
Operating temperature (°C)	-20 to +55
Sensitivity (dBm)	-107

TOPD4RKS

Rolling code 433.92 and 868.35 Mhz radio control







DIR10

Photocells







- More secure thanks to the dynamic code.
- Uses only one CR2032 battery.
- Flat battery alert
- No setting required when selecting the frequency
- · Comes in two-channel and four-channel
- Available in six different colours.
- Surface-mounted receiver modules 806RV-0010 and 806RV-0020 - CAME KEY compatible.

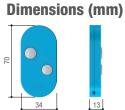




Dimensions (mm)



- Control the gate's area of movement
- Infrared beam, even synchronised, to prevent any external signal disturbances.
- For the DIR series photocells, there is a double-height post, and a new PVC version of the post, for installing in entry and exit points where heavy vehicles drive through.
- · High degree of protection against weathering.



Operational limits

MODELS	806TS-0122
Max. range of radio (m)	50 ÷ 150

Technical characteristics

MODELS	806TS-0122
Combinations	4.294.967.896
Radio signal frequency (Mhz)	433,92 - 868,35
Operating temperature (°C)	-20 ÷ +55
Material	POLYCARBONATE

Operational limits

MODELS	DIR10
Max. range of radio (m)	10

Tooknical abaractaristics

recillical characteristics	
MODELS	DIR10
Protection rating (IP)	54
Power supply (V)	12 - 24 AC - DC
Absorption	60
Max. rating of 24 V (A) relay contacts	0,5
Operating temperature (°C)	-20 ÷ +55
Material	ABS - POLYCARBONATE